
# ON BAKING

A TEXTBOOK OF BAKING & PASTRY FUNDAMENTALS



SARAH R. LABENSKY . PRISCILLA A. MARTEL . EDDY VAN DAMME



# THIRD EDITION UPDATE

# ON BAKING

A TEXTBOOK OF BAKING AND PASTRY FUNDAMENTALS



# Approach and Philosophy of ON BAKING

On Baking, Third Edition Update, follows the model established in our previous editions, which has prepared thousands of students for successful careers in the baking and pastry arts by building a strong foundation based upon sound fundamental techniques. On Baking focuses on teaching the hows and whys of baking. On Baking starts with general procedures, highlighting fundamental principles and skills, and then presents specific applications and sample recipes. Core baking and pastry principles are explained as the background for learning proper techniques. Once mastered, these techniques can be used in the preparation of a wide array of baked goods, pastries and confections. The baking and pastry arts are shown in a cultural and historical context as well so that students understand how different techniques and flavor profiles developed.

Chapters focus on four areas essential to a well-rounded baking and pastry professional:

- 1 Professionalism Background chapters introduce students to the field with material on culinary and baking history, food safety, tools and ingredients.
- **2 Breads** Four chapters focus on breadmaking, from basic quickbreads to yeast breads and advanced artisan specialties such as sourdough breads and laminated doughs.
- 3 Desserts and Pastries Fundamental baking techniques used in the preparation of cookies, pies, cakes, custards and frozen desserts are explained and then demonstrated with a wide range of recipes. Healthy baking concludes this section.
- **4** Advanced Pastry Work Chapters on tortes and modern entremets, petits fours, plated desserts, chocolate and sugar work demonstrate advanced concepts and techniques.

### **UPDATES**

- More than **230 new photographs and illustrations** provide clear representations of core preparations that are the foundation of any good baking textbook.
- Over **40 new recipes** reflect up to the minute trends in bakeries and foodservice.
- New **step-by-step photographs emphasize stages** in making key products such as flaky biscuits, pie crust and meringue.
- New photographs that show contemporary plate presentation styles to help students in their mastery of plating and presentation.
- Coverage of the construction of tiered specialty cakes has been expanded to include new photographs of celebration cakes from professional cake decorators.
- Content updates reflect **current trends in the world of baking and pastry**, such as the interest in food science, ingredient function and specialty cake production.
- **Expanded coverage of flavors** and **advanced pastry techniques** is offered in new sidebars and recipes.
- ▶ Additional troubleshooting content is included to help students master challenging bakeshop items such as puff pastry, meringues, éclair paste and pastry cream.
- MyCulinaryLab for *On Baking* features new culinary math questions with step-by-step remediation that instructors can assign as homework. Topics covered in these problem sets include measurement conversions, metric conversions, formula conversions, baker's percentages, and yield percentages. Updated chapter tests, chapter quizzes, and dynamic study modules can also be assigned for homework.

# **GUIDED TOUR**

Easy to navigate, *On Baking* is divided into bite-sized subsections to optimize your learning experience. We invite you to explore this new edition with the following Guided Tour through the features presented.

### HALLMARK FEATURES

After studying this chapter, you will be able to:

- understand the various mixing methods used in the bakeshop
- understand how heat affects batters and doughs, the basis of most bakeshop items
- identify and understand the basic baking and cooking methods employed in the bakeshop
- understand the science of taste and basic flavor principles

### ► Chapter Introduction

Introductory paragraphs summarize the main themes in each chapter and help reinforce topics.

## Learning Objectives

Each chapter begins with clearly stated objectives that guide you to focus on what can be achieved by completing the chapter.

#### RREAD MAKING IS AN ART THAT DATES BACK TO ANCIEN

TIMES. Over the centuries, bakers have learned to manipulate the basic ingredients—flour, water, salt and leavening—to produce a vast variety of breads. Thin-crusted baguettes, tender Parker House rolls, crisp flatbreads and chewy bagels derive from careful selection and handling of the same key ingredients. A renewed interest in the traditional craft of baking has seen many new artisan bread bakeries open in recent years. Customers are demanding, and more restaurants are serving, exciting bread assortments to their guests at every meal. Although few baked goods intimidate novice bakers as much as yeast breads, few baked goods are actually as forgiving to prepare. By mastering a few basic procedures and techniques, restaurants and bakeshops can offer their customers delicious, fresh yeast products.

Yeast breads can be divided into two major categories: lean doughs and rich doughs. Lean doughs, such as those used for crusty French and Italian artisan breads, contain little or no sugar or fat. Traditional sourdough and rye breads are lean doughs that require special handling to bring out their unique flavor, Rich doughs, such as brioche and challah, contain significantly more sugar and fat than lean doughs, Rich dough bakes into softer products with a tender crust and interior crumb and is discussed in Chapter 8, Enriched Yeast Breads. A specific type of rich, flaky dough is made by incorporating layers of fat and flour and is covered in Chapter 9, Laminated Doughs.

This chapter covers in detail the basic production techniques for making lean and sourdough bread products. The principles discussed in this chapter apply to working with all types of yeast-raised products, including artisan-style breads also discussed here. Rereading the discussion of the function of ingredients found in Chapter 4, Bakeshop Ingredients, is recommended before beginning this chapter.

# Margin Definitions

Important terms are defined in margin notes to help you quickly master new terminology.

flavor an identifiable or distinctive quality of a food, drink or other substance perceived with the combined senses of taste, touch and smell

mouthfeel the sensation created in the mouth by a combination of a food's taste, smell, texture and temperature

**aroma** the sensations, as interpreted by the brain, of what we detect when a substance comes in contact with sense receptors in the nose

taste the sensations, as interpreted by the brain, of what we detect when food, drink or other substances come in contact with our taste buds

# SAFETY ALERT Milk Storage

Canned milks, aseptically packaged milks and dry milk powders are shelf-stable products needing no refrigeration. After the can or box is opened or the powder is reconstituted with water, however, these become potentially hazardous foods and must be handled just as carefully as fresh milk. Do not store an open can of milk in its original container, and keep all milk products refrigerated at or below 40°F (4°C).

# ■ Safety Alerts

Brief notes remind you of safety concerns and encourage you to incorporate food safety and sanitation into your regular kitchen activities.



A vol-au-vent cutter looks like a double cookie cutter with one cutter about 1 inch (2.5 centimeters) smaller than the other. To cut the pastry, simply position the cutter and press down.



To shape with rings, use two rings, one approximately 1 inch (2.5 centimeters) smaller than the other. The larger ring is used to cut two rounds. One will be the base and is set aside. Use the smaller ring to cut out an interior circle from the second round, leaving a border ring of dough.

#### Procedures

Step-by-step color photographs of various stages in the preparation of ingredients and dishes help you visualize unfamiliar techniques and encourage you to organize kitchen activities.

#### Product Identification

Hundreds of original color photographs help you identify ingredients. Descriptions let you explore a huge variety of items such as fruits, sugars, nuts or chocolates.



Pomegranates

#### MISE EN PLACE

- Allow the butter, eggs and buttermilk to come to room temperature.
- Zest the lemon and orange.
- ► Grease pans.
- ▶ Preheat oven to 400°F (200°C).

#### ■ Mise en Place

French for "put in place," this margin feature accompanying in-chapter recipes lists what needs to be done *before* starting to prepare the recipe, such as preheating the oven, chopping nuts or melting butter.

## ► Line Drawings

Detailed line drawings illustrate tools and equipment commonly used in a bakeshop.



Pastry Wheel

#### **▼** Formulas

Recipes, more appropriately called *formulas* in professional bakeshops, demonstrate techniques and provide delicious laboratory experiments for all skill levels.





#### **BRAN MUFFINS WITH RAISINS**

<b>Yield:</b> 36 Muffins, 3½ oz. (105)	5 g) each	Method: Muffin	
Buttermilk	1 qt.	960 ml	152%
Wheat bran	10 oz.	300 g	47%
Salt	0.75 oz.	22 g	3.5%
All-purpose flour	1 lb. 5 oz.	630 g	100%
Baking powder	0.6 oz. (4 tsp.)	18 g	3%
Baking soda	0.6 oz. (4 tsp.)	18 g	3%
Cinnamon, ground	0.4 oz. (2 Tbsp.)	12 g	2%
Eggs	6.5 oz. (4 eggs)	195 g	31%
Vegetable oil	12 fl. oz.	360 ml	57%
Brown sugar	1 lb. 8 oz.	720 g	114%
Raisins, conditioned	1 lb.	480 g	75%
Streusel Topping (page 145; optional)	as needed	as needed	
Total batter weight:	7 lb. 11 oz.	3697 g	587%



▼ Icons

Our adaptation of the MyPlate icon identifies healthy formulas.

The scale icon identifies formulas for which larger quantity measurements are provided in Appendix III.



Balloon and Rigid Whisks

# ► Photographs

Formulas are illustrated with both step-by-step photographs showing procedural techniques, as well as photographs of finished products or plated desserts.



#### Measurements

All formulas include ingredient quantities in both U.S. and metric measurements. U.S. and metric measurements for all temperatures, pan sizes and other quantities are provided throughout the text.

#### Baker's Percentage

A way of expressing the ratio of ingredients unique to professional baking, baker's percentages are used primarily with breads, cakes and dough products and are provided with those formulas.

#### **Variations**

Variations show how to modify a formula to create different flavor profiles and new dishes.

#### **Nutritional Analysis**

All formulas include a nutritional analysis prepared by a registered dietitian.

#### TRADITIONAL SHORTBREAD



Yield: 7 Dozen Cookies, approximately  $\frac{1}{2}$  oz. (15 g) each

Method: Icebox cookies

Unsalted butter, softened	1 lb.	480 g	84%
Powdered sugar	8 oz.	240 g	42%
Vanilla extract	0.5 fl. oz.	15 ml	3%
Salt	0.2 oz. (1 tsp.)	5 g	1%
Pastry or all-purpose flour Egg wash	1 lb. 3 oz. as needed	570 g as needed	100%
Total dough weight:	2 lb. 11 oz.	1310 g	230%

- Blend the butter and powdered sugar in a mixing bowl without creaming. Stir in the vanilla and salt, mixing thoroughly. Add the flour and mix until just combined.
- ② Divide the dough into four equal portions. Roll each piece of dough into 8-inch (20-centimeter) disks. Wrap in plastic. Freeze until hard, approximately 30 minutes.
- Remove from the freezer and unwrap, then lightly brush each disk with egg wash. Cut each disk into eight wedges. Dock the wedges with a fork.
- 4 Bake at 375°F (190°C) until pale golden brown, approximately 15 to 20 minutes.

#### VARIATIONS:

Bergamot Shortbread—Add 12 drops of oil of bergamot with the vanilla in Step 1.

Divide the dough into four equal portions. Roll each piece into a 10-inch- (25-centimeter-) long cylinder. Freeze until hard, approximately 30 minutes. Brush each cyclinder with egg wash. Roll each cyclinder in granulated sugar. Cut the cylinders into ½-inch- (1.2-centimeter-) thick slices, then place the slices cut side down on paper-lined sheet pans. Dock the cookies with a fork and bake.

 $\begin{tabular}{ll} \textbf{Pecan Shortbread} & -- Add 7 ounces (210 grams/37\%) of finely chopped pecans to the dough in Step 1. \end{tabular}$ 

Approximate values per cookie: Calories 70, Total fat 4.5 g, Saturated fat 3 g, Cholesterol 10 mg, Sodium 30 mg, Total carbohydrates 8 g, Protein 1 g



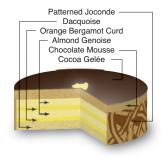
Bergamot Shortbread



Pecan Shortbread

# ► Color Illustrations of Torte Assembly

Full-color illustrations accompany torte formulas to show the internal assembly of these finished desserts.





#### ▼ Flavor Sidebars

These features show how flavoring ingredients may be used to change the character of a dessert preparation.

#### **VARIETAL HONEY**

More than three hundred types of varietal honey are available in the United States. Each nectar source contributes a distinct color and flavor to the honey. Use this to advantage when selecting honey to use in ice cream, mousses and custards. From the rich buttery flavor of avocado honey to the delicate floral taste of tupelo honey, alternating honeys will change the flavor profile of a dish. Do taste these honeys before using them. The pronounced taste of buckwheat or heather blossom honey may be better suited to baked goods or chocolate desserts. Edible honeycomb makes an attractive garnish, as do granules of dried honey.

# ▼ Troubleshooting Charts

Troubleshooting charts enhance the learning experience by clarifying "how" and "why," and by helping you diagnose and correct problems.

PROBLEM	CAUSE	SOLUTION
Cookies too dense or hard	Too little liquid in the dough	Adjust formula or measure carefully; add more eggs
	Too little fat in the dough	Adjust formula or measure fat carefully
	Too much flour in the dough	Adjust formula or measure flour carefully
	Dough overmixed	Cream properly; avoid overmixing after adding dry ingredients
	Cookies overbaked	Remove cookies from oven promptly
Cookies tough	Improper flour used	Use lower-protein flour
	Too much flour in the dough	Adjust formula or measure flour carefully
	Too little fat in the dough	Adjust formula or measure fat carefully
	Too little sugar in the dough	Adjust formula or measure sugar carefully
	Dough overmixed	Avoid overmixing after adding dry ingredients
	Dough reworked during rolling	Roll dough carefully; do not re-roll scrap dough
Cookies too crumbly	Dough lacks gluten development	Mix longer; use higher-protein flour
	Too much chemical leavening, fat or sugar used in the dough	Adjust formula or measure carefully
	Too few eggs in the dough	Adjust formula
	Dough too thin	Roll or cut dough thicker
Cookies flatten and spread	Wrong type of flour used	Use higher-protein flour
too much	Too little flour in the dough	Adjust formula or measure flour carefully
	Too much chemical leavening, fat or liquid in the dough	Adjust formula or measure ingredients carefully
	Too much grease on baking sheets	Grease equipment carefully
	Dough too warm before baking	Chill dough thoroughly before using
	Oven too cool	Adjust oven

### **▼** Tables

Tables and charts offer visual support and organization of material to enhance your understanding.

DESIRED						
TEXTURE	FAT	SUGAR	LIQUID	FLOUR	SIZE OR SHAPE	BAKING
Crispness	High	High; use granulated sugar	Low	Strong	Thin dough	Well done; cool on baking sheet
Softness	Low	Low; use hygroscopic sugars	High	Weak	Thick dough	Use parchment-lined pan; underbake
Chewiness	High	High; use hygroscopic sugars	High	Strong	Not relevant; chilled dough	Underbake; cool on rack
Spread	High	High; use coarse granulated sugar	High; especially from eggs	Weak	Not relevant; room- temperature dough	Use greased pan; low temperature

#### ▼ Sidebars

Sidebars present additional information on food history, food in culture and the background of professional food service. These sidebars help you understand baking and pastry arts in a wider social context.

#### THE RISE OF YEAST BREADS

How and when the first yeast-leavened breads came into being, no one knows. Perhaps some wild yeasts—the world is full of them—drifted into a dough as it awaited baking. Perhaps some ancient baker substituted fermented ale or beer for water one day. In any case, the resulting bread was different, lighter and more appetizing.

Based on models, images and writings found in excavated tombs, historians are fairly certain that the ancient Egyptians saved a bit of fermented dough from one day's baking to add to the next day's. This use of sourdough starter continues today, enjoying widespread popularity.

Other cultures developed their own leavening methods. The Greeks and Romans prepared a wheat porridge with wine, which caused their doughs to ferment. The Gauls and Iberians added the foamy head from ale to their doughs. Both methods resulted in lighter breads that retained their fresh textures longer. Since ancient times, bread baking has been one of the first household tasks readily turned over to professionals. The first cooks to work outside homes during the Greek and Roman empires were bakers. The bakery trade flourished during the Middle Ages, with a wide variety of breads being produced. Yeast-leavened breads remained the exception, not the

norm, until well into the 17th century, however. The first real collection of bread recipes is found in Nicolas Bonnefon's Les Délices de la campagne, published in 1654. Bonnefon's instructions, meant for those dissatisfied with commercial products of the time, included the use of beer yeast. By the end of the 17th century, published works included recipes for breads leavened with sourdough starter and the yeasts used in breweries.

Louis Pasteur finally identified yeast as a living organism in 1857. Soon after, a process for distilling or manufacturing baker's yeast was developed. By 1868, commercial baking yeast was available in stores.

#### Questions for Discussion

Questions for Discussion appear at the end of each chapter to encourage you to integrate theory and technique into a broader understanding of the material. Web-based activities, as indicated by the WWW icon, encourage you to conduct research and seek answers from outside your primary classroom material.



- Explain the differences among active dry yeast, instant dry yeast and compressed yeast. Describe the correct procedures for working with these yeasts.
- Explain the differences between a sponge and a sourdough starter. How is each of these items used?
- Obscribe the straight dough mixing method and give two examples of products made with this procedure.
- 4 List the 10 production stages for yeast breads. Which of these production stages would also apply to quick bread production? Explain your answer.
- 6 Locate a professional organization for bread bakers. What services are available to its members? WWW
- O Locate two recipes each for typical French, German and Italian yeast breads and determine whether they are made with the straight dough, sponge or other pre-fermentation method.

#### QUESTIONS FOR DISCUSSION

#### Terms to Know

leavening active dry yeast instant dry yeast starter dough temperature straight dough method sponge method sourdough method old dough kneading
windowpane test
pickup stage
punching down
rounding
proofing
scoring
refresh
lactic acid
acetic acid
poolisch
biga

#### ◆ Terms to Know

A list of important terms used in each chapter is provided to help enhance your vocabulary and reinforce professionalism.

# Comprehensive Teaching

## FOR THE INSTRUCTOR

#### PowerPoint Presentations, Instructor's Manual and TestGen

#### Manage your Course with MyCulinaryLab<sup>TM</sup>

MyCulinaryLab is an easy-to-use online resource designed to supplement a traditional lecture course. It provides instructors with basic course management capabilities in the areas of course organization, grades, communication and personalization of content. Instructors benefit from course management tools such as a robust grade book, integrated course email and reporting tools. Reporting features include data tracking and reporting for students, grades and question usage. Detailed results are provided of students' performance and use of the program.

Qualified adopters can download the following instructor supplements by registering at our Instructors' Resource Center at www.pearsoned.com.

#### Online Instructor's Manual

Includes chapter outlines, objectives and summaries; a list of figures and key terms and problem-based learning exercises. (ISBN-10: 0-13-388688-3)

#### **PowerPoint Lecture Presentations**

This comprehensive set of slides can be used by instructors for class presentations or by students for lecture preview or review. There is a presentation for each chapter, including a selection of full-color photographs from the book. (ISBN-10: 0-13-388697-2)

#### TestGen (Computerized Test Bank)

The TestGen program contains preloaded text-based questions for instructors to create their own paper tests. (ISBN-10: 0-13-388759-6).

# and Learning Package

## FOR THE STUDENT

MyCulinaryLab<sup>TM</sup> is a dynamic online tool that supports the many ways a student learns. MyCulinaryLab enables the student to study and master the content online on their own time and at their own pace. Media-rich personalized study plans are based on the student's performance using the site's interactive testing and activities.

- Dynamic study modules. Self-guided tutorials engage students by enriching textbook content with videos, learning activities and knowledge checks to better prepare students for the kitchen.
- ▶ Pearson Kitchen Manager. This valuable resource for culinary students as well as professional chefs features a vast collection of recipes tested in the kitchens of top schools. Powered by an extensive ingredient database, Pearson Kitchen Manager allows users to simply perform tasks such as recipe scaling, recipe costing, recipe conversion and other essential applications.


MyCulinaryLab®

PEARSON KITCHENMANAGER



# Student Study Guide

An indispensable resource, the **Study Guide** (ISBN-10: 0-13-388693-X) assists the student in learning terminology and theory. It includes review questions with answers to help the student comprehend the techniques and processes illustrated in the textbook. The Student Study Guide may be purchased through local bookstores or at <a href="https://www.pearsonhighered.com">www.pearsonhighered.com</a>.



THIRD EDITION UPDATE

# ON BAKING

A TEXTBOOK OF BAKING AND PASTRY FUNDAMENTALS



SARAH R. LABENSKY and PRISCILLA MARTEL with EDDY VAN DAMME

Houston Community College

Photographs by Richard Embery and Eddy Van Damme Drawings by Stacey Winters Quattrone and William E. Ingram



Boston Columbus Indianapolis New York San Francisco Hoboken Amsterdam Cape Town Dubai London Madrid Milan Munich Paris Montreal Toronto Delhi Mexico City São Paulo Sydney Hong Kong Seoul Singapore Taipei Tokyo

Executive Editor: Daryl Fox Editorial Director: Andrew Gilfillan Editorial Assistant: Lara Dimmick Team Lead of Program Management, Workforce Readiness: Laura Weaver Program Manager: Susan Watkins SVP Field Marketing, NA: David Gesell **Executive Marketing Manager, Careers and Associations:** Ramona Elmer Senior Marketing Manager, Careers and Associations: Darcy Betts Senior Marketing Coordinator: Alicia Wozniak Marketing Coordinator: Les Roberts Team Lead of Project Management, Workforce Readiness: JoEllen Gohr

Project Manager: Kris Roach Digital Studio Team Lead, Careers: Rachel Collett Digital Studio Project Manager, Careers: Leslie Brado Multimedia Production Coordinator: April Cleland Senior Art Director: Diane Y. Ernsberger Cover Art: Robert Anthony / Shutterstock Cover Designer: Studio Montage Procurement Specialist: Deidra Skahill Full-Service Project Management: S4Carlisle Publishing Services Composition: S4Carlisle Publishing Services

Printer/Binder: RR Donnelley / Roanoke Cover Printer: Phoenix Color / Hagerstown Text Font: Adobe Garamond Pro, 10.5/12

Credits and acknowledgments borrowed from other sources and reproduced, with permission, in this textbook appear on page 827.

Copyright © 2016, 2013, 2009, 2005 by Pearson Education, Inc. All rights reserved. Manufactured in the United States of America. This publication is protected by Copyright, and permission should be obtained from the publisher prior to any prohibited reproduction, storage in a retrieval system, or transmission in any form or by any means, electronic, mechanical, photocopying, recording, or likewise. To obtain permission(s) to use material from this work, please submit a written request to Pearson Education, Inc., Permissions Department, One Lake Street, Upper Saddle River, New Jersey 07458, or you may fax your request to 201-236-3290.

Many of the designations by manufacturers and sellers to distinguish their products are claimed as trademarks. Where those designations appear in this book, and the publisher was aware of a trademark claim, the designations have been printed in initial caps or all caps.

#### Library of Congress Cataloging-in-Publication Data

Labensky, Sarah R.

On baking: a textbook of baking and pastry fundamentals / Sarah R. Labensky and Priscilla Martel; with Eddy Van Damme, Houston Community College; photographs by Richard Embery and Eddy Van Damme; drawings by Stacey Winters Quattrone and William E. Ingram.—Third edition. Update.

pages cm

Includes bibliographical references and index. ISBN 978-0-13-388675-7—ISBN 0-13-388675-1 1. Baking. 2. Pastry. I. Martel, Priscilla. II. Van Damme, Eddy. III. Title. TX763.B3233 2016 641.81'5--dc23

2014041642

10 9 8 7 6 5 4 3 2 1



ISBN 10: 0-13-388675-1 ISBN 13: 978-0-13-388675-7

# CONTENTS

PREFACE xvii
RECIPES xxi

# PART ONE PROFESSIONALISM AND THE BAKESHOP

#### CHAPTER ONE

PROFESSIONALISM



CHAPTER TWO

TOOLS AND EQUIPMENT FOR THE BAKESHOP 22



CHAPTER THREE

PRINCIPLES OF BAKING



#### CHAPTER FOUR

BAKESHOP INGREDIENTS 62



CHAPTER FIVE

MISE EN PLACE 118



### PART TWO BREADS

#### CHAPTER SIX

QUICK BREADS 136



#### CHAPTER SEVEN

ARTISAN AND YEAST BREADS 168



CHAPTER EIGHT

**ENRICHED YEAST BREADS** 234



CHAPTER NINE

LAMINATED DOUGHS 272



# PART THREE DESSERTS AND PASTRIES

CHAPTER TEN

**COOKIES AND BROWNIES** 310



#### CHAPTER ELEVEN

PIES AND TARTS 362



#### CHAPTER TWELVE

PASTRY AND DESSERT COMPONENTS



#### CHAPTER THIRTEEN

**CAKES AND ICINGS** 430



#### CHAPTER FOURTEEN

CUSTARDS, CREAMS AND SAUCES



#### CHAPTER FIFTEEN

ICE CREAM AND FROZEN DESSERTS 540



#### CHAPTER SIXTEEN

HEALTHFUL AND SPECIAL-NEEDS BAKING



# PART FOUR ADVANCED PASTRY WORK

#### CHAPTER SEVENTEEN

TORTES AND SPECIALTY CAKES 600



#### CHAPTER EIGHTEEN

PETITS FOURS AND CONFECTIONS 632



#### CHAPTER NINETEEN

RESTAURANT AND PLATED DESSERTS 656



#### CHAPTER TWENTY

CHOCOLATE AND SUGAR WORK



#### **APPENDIX I**

MEASUREMENT AND CONVERSION CHARTS 751

#### APPENDIX II

FRESH FRUIT AVAILABILITY CHART

### APPENDIX III

VOLUME FORMULAS 755


#### **APPENDIX IV**

TEMPLATES 775

GLOSSARY 781 **BIBLIOGRAPHY** 793 RECIPE INDEX SUBJECT INDEX 815

PHOTO CREDITS

827



# PREFACE

On Baking: A Textbook of Baking and Pastry Fundamentals builds on the successful approach developed in On Cooking: A Textbook of Culinary Fundamentals. This is a carefully designed text intended to teach both the principles and practices of baking and the pastry arts. The baking information presented in On Cooking is suitable for culinary students seeking a general knowledge of baking. On Baking takes the same clear, organized approach and expands the material into far greater depth, covering techniques and formulas required for core and advanced baking and pastry programs.

This book aims to teach professional culinary students core baking principles and the skills necessary to produce a wide array of baked goods and confections. Our goal is not merely to offer a collection of recipes, although there are over 775 recipes for a wide variety of baked goods and confections. We include these formulas to illustrate the techniques presented in the teaching sections of each chapter. Throughout the text, we discuss both the "how" and "why" of baking. Extensive step-by-step photographs help you visualize the techniques used to form bread dough, shape cookies or temper chocolate while recipes illustrate the baking principles and procedures. Throughout the book we provide extensive illustrated sections identifying bakeshop ingredients and equipment. We believe that a thorough understanding of the function of ingredients will serve you well throughout your baking career.

Winner of the 2004 **Gourmand World Cookbook Award** as the "Best Book for Food Professionals in the World," *On Baking* has been uniformly praised for its organization, clarity, ease of use and use of quality photography to illustrate professional techniques. This third edition update seeks to further enhance the content included in prior editions.



# THE STORY BEHIND THIS UPDATE

Baking programs vary in terms of content and depth. After speaking with instructors and hearing from reviewers, we wanted to incorporate material at a wide range of skill levels and interests.

Our commitment to offering a range of formulas for various skill levels led us to institute an in-classroom testing program for many of the recipes in both the second and third editions. The testing enabled chef instructors to share useful feedback about how they approach a particular topic.

Much of the feedback we received since *On Baking* was first published indicated that students and instructors appreciate a book with clear, thorough explanations of fundamental techniques used in professional bakeries. Users also look for an assortment of formulas for making classic pastries and items served at modern bakery cafes, as well as dishes that reflect a wider ethnic influence. We have expanded this coverage and sought to add more formulas that speak to these trends. All of the formulas featured in *On Baking*, Third Edition Update, as well as many formulas found in previous editions, are available online through the Pearson Kitchen Manager application, which is accessible at www.pearsonhighered.com/pkm or integrated within MyCulinaryLab™ at www.myculinarylab.com. By creating an online database of formulas, we are able to expand the content covered and support the book with photographs and illustrations while maintaining an acceptable size and cost.

# A NOTE ON RECIPES AND FORMULAS

The featured recipes are designed to reinforce and demonstrate techniques that are presented within the text. Many of these formulas intentionally produce low yields, which are more appropriate for students beginning to learn about baking and for small schools and teaching kitchens. Selected larger volume formulas appear in Appendix III and are noted with the scale icon shown at left . We provide volume measurements only when the quantity of an ingredient is difficult to weigh without specialized equipment: less than ½ ounce of salt, leavening or spices, for example. We list all ingredients



in both **U.S. and metric measurements.** In most instances we round off the metric equivalents to even, easily measured amounts.

Consider the U.S. and metric ingredient lists as separate recipes or formulas; do not measure some ingredients according to the metric amounts and other ingredients according to the U.S. amounts or the proportions will not be accurate and the intended result will not be achieved.

Baker's percentages are included with many formulas, especially those for breads. Widely used in the professional bakeshop, baker's percentages are very useful for increasing or decreasing yields as needed. We provide yields in either total batch weight or total yield and offer suggested portion sizes where appropriate.

We present detailed procedures for standard techniques, then generally do not repeat them in each recipe (for example, "apply egg wash" or "divide the dough"). A mise en place feature is included with recipes that appear in the front section of recipe chapters. Ingredients that require preparation before beginning to prepare the recipe are listed in the margin. You should consult this brief checklist after you read the recipe but before you begin to bake. No matter how detailed the written recipe, however, we must assume that you possess certain knowledge, skills and judgment.

**Variations** appear at the end of selected recipes. These variations enable you to see how a set of techniques or procedures can be used to prepare different dishes with only minor modifications. Variations also provide the advanced baker or pastry chef the opportunity to customize recipes for different applications. Headnotes that describe the cultural or historical background of a bread or pastry or the unique techniques used in its preparation appear with many of the recipes. This short text should enhance your understanding of a baking style or technique.

A registered dietitian analyzed each recipe using nutritional analysis software that incorporates data from the U.S. Department of Agriculture, research laboratories and food manufacturers. The nutrient information provided here should be used only as a reference, however. A margin of error of approximately 20 percent can be expected because of natural variations in ingredients. Preparation techniques and serving sizes may also significantly alter the values of many nutrients. In the nutritional analysis for a recipe that offers a choice of ingredients, the first-mentioned ingredient is the one used unless stated otherwise. Ingredients listed as "as needed" are omitted from the analysis. Corn oil and whole milk are used throughout for "vegetable oil" and "milk," respectively. In cases of a range of ingredient quantities or numbers of servings, the average was used.



Throughout this book the MyPlate symbol, shown at left marks various recipes. This symbol identifies dishes that are particularly low in calories, fat, saturated fat or sodium; if appropriate, they may also be a good source of vitamins, protein, fiber or calcium.

Bakeshop products are often challenging to produce from start to finish in a single two- to threehour class session. Formulas that can be produced in a limited amount of time are printed in blue in the master recipe list on pages xxiii through xxx. If a dough, pastry or frozen dessert base needs to chill overnight before using, it will not be highlighted even if the preparation can be made quickly. Should components such as tart dough or puff pastry be available, additional formulas in this book may be prepared in a two- to three-hour class time. As in restaurant and bakery settings, however, many breads and pastries will need to be made in stages. For example, puff pastry can be produced one day, then refrigerated for baking and assembly during a subsequent day. This reinforces the component approach to pastry preparation, in which fillings, doughs, toppings, icings and such can be prepared in advance and assembled in various ways to complete desserts and pastries. Similarly, starters for yeast breads, doughs for Danish pastries and many dessert sauces can be prepared days in advance of final use.

Baking is both an art and a science. It is best learned through hands-on experience combined with study of the principles that underlie each technique. You should rely on the knowledge and skills of your instructor for guidance. Although some skills and an understanding of theory can be acquired through reading and study, no book can substitute for repeated, hands-on preparation and observations. We hope you enjoy On Baking!

# **ACKNOWLEDGMENTS**

This book would not have been possible without the assistance and support of many people. Special thanks go to photographer Richard Embery for his talent, professionalism and commitment to quality; to Eddy Van Damme for his artistry with both recipes and photographs; and to Sharon Salomon, MS, RD, for help with preparation of Chapter 16, Healthful and Special-Needs Baking. The nutritional analysis was prepared by Mindy Hermann, MBA, RD, whose thoroughness and prompt replies were greatly appreciated. Thanks also go to Stacey Winters Quattrone, Bill Ingram and Anna Moreno for their artistry. We are grateful to the many chefs, restaurateurs, writers and culinary professionals who provided recipes and essays for this book. We extend our special thanks to the baking and pastry professionals who took time out of their busy schedules to contribute to this edition. Among them: Dan Fox, Gale Gand, Will Goldfarb, En-Ming Hsu, Emily Luchetti, Alex Miles and Craig Nielsen.

Sarah offers her sincere thanks and appreciation to her co-authors for adding their expertise, insight and artistry to this edition. She is especially grateful to Priscilla Martel for her friendship as well as her many contributions to this project, including her ability to synthesize mountains of information and express a clear vision for the book.

Eddy would like to thank his parents for gently guiding him into the amazing field of baking, Patricia for being the best sister anyone could ask for and Kyle for being the greatest. He would like to sincerely thank Dr. William Harmon, President, Dean Genevieve Stevens and Chair Suzette Brimmer for their support, dedication and vision of excellence for the academic and Culinary-Pastry Arts Program at Houston Community College, and Dr. Cesar Maldonado, and other members of the College for their relentless commitment to making the College superb. He thanks the entire fantastic team of culinary and pastry professors at HCC, Chef Younes Kay for being the very best colleague and Alex Bremont Diaz for the tremendous help in the pastry lab. He also would like to thank Hyuna Lee, Quynh Luu Ha and the Imperial Sugar Company for their generous support to the HCC pastry program.

Priscilla would like to recognize the personal and professional support of Victor Frumolt, Jacques Pépin, Carole Pierce, J. Patrick Truhn, Sylvia Barnes and James Trimble with this project. She would also like to thank Dennis Hibdon, Technical Service, Bunge Corporation; Beth Hillson, President, American Celiac Disease Alliance; Stuart A. Hirsch; Warren Patterson, General Mills; Bill Weekley, CMB, General Mills; and William "Bill" Yosses, former White House Executive Pastry Chef, for their professional help with this project. And special thanks to Charlie van Over for always keeping the wood oven stoked.

The authors wish to thank Houston Community College, Houston, TX for the use of its kitchens. Finally we wish to thank everyone involved in this project at Pearson Education, including Daryl Fox, Executive Editor; Kris Roach, Project Manager; Susan Watkins, Program Manager; Lara Dimmick, Editorial Assistant; David Gesell, SVP Field Marketing, NA; Darcy Betts, Senior Marketing Manager, Careers and Associations; and Alicia Wozniak, Senior Marketing Coordinator.

We also remain indebted to Robin Baliszewski, Acquisitions Editor of the first edition of On Cooking and current Managing Director, Higher Education North America at Pearson, for her support and friendship.

We would like to offer our sincere thanks to the following chefs and instructors who took the time to provide their detailed feedback on the content in our book.

Leslie Bartosh CEC, FMP Dorothy Johnston Alvin Community College Erie Community College

Dorothy Chen-Maynard Cynthia Kruth

California State University - San Bernardino Naugatuck Valley Community College

Elizabeth Dickson Joseph LaVilla

Bossier Parish Community College Art Institute of California - San Francisco

Kate Fisher Marilyn Lowers

The Art Institute of Ohio – Cincinnati Cape Fear Community College

Debbie Foster Allan Okuda

Ball State University Hawaii Community College

Wendy Gordon Virginia Olson

Rockland Community College Anne Arundel Community College

**Ieff Hamblin** Anthony Pisacano

Brigham Young University - Idaho Ogeechee Technical College

Robert Hansen Cindy Schwanke **Bob Jones University** College of the Canyons

James Haynes Armando Trujillo

Central Arizona College – Coolidge Pima Community College

We would like to extend our thanks to the following chefs and instructors who took the time to review the accuracy and relevance of the content, as well as those who participated in our recipe testing program. Their feedback has contributed greatly to the production of our text's accuracy, level of difficulty, and appropriateness.

Maurietta Amos Debbie C. Kern

Gwinett Technical College Delgado Community College

Beatrice C. Beasley Cynthia Kruth

Santa Rosa Jr. College Naugatuk Valley Community College

Julie K. Lee Sheila Beckley

Front Range Community College Western Kentucky University

Carol Bennett Laura Marone

Central Arizona College Jefferson College, St. Louis Community

College Frank Benowitz

Fiona McKenzie Mercer County Community College Sand Hills Community College

Jeffery Alan Bricker Prema Monteiro

Ivy Tech Community College - Indianapolis J. F. Drake State Technical College

Scott Bright The Chef's Academy Mark Moritz **Bob Jones University** Tracey Brigman Adrienne O'Brien University of Georgia

Luna Community College Melinda Casady Jayne Pearson Pioneer Pacific College

Jonathan M. Deutsch Donna Pease Kingsborough Community College (CUNY)

Technical College of the Low Country Katherine Donaho-Wessman

Manchester Community College

Anthony J. Pisacano Le Cordon Bleu College of Culinary Ogeechee Technical College Arts – Las Vegas

Lou Rice Jodi Lee Duryea Northwest Arkansas Community College University of North Texas

Bryan Richard William Easter

Ogeechee Technical College Des Moines Area Community College Alan Scheidhauer Sari Edelstein

Culinary Institute of the Carolinas at Simmons College Greenville Technical College Stephen C. Fernald

Janet L. Shaffer Lake Tahoe Community College

Lake Washington Institute of Technology Carolyn Fludd

Casey Shiller Atlanta Technical College St. Louis Community College

Kristen Grissom Jim Switzenberg

Daytona State College Harrisburg Area Community College

Brandon Harpster Daniel Taylor

Southeast Community College The International Culinary Schools at the Art Eunice Alicia Harris

Chris Villa

Institutes - Raleigh-Durham County College of Morris

Paul Vida James Havnes Ivy Tech Community College

Central Arizona College - Coolidge

Michael Herbert Wallace State Community College -

Northern Virginia Community College Hanceville Deborah A. Hutcheon Katrina Warner **Bob Jones University** 

Tarrant County College Dorothy Johnston

Robert Weir Erie Community College (SUNY) Allan Hancock College

# RECIPES

Recipes printed in red are available online. Recipes printed in blue can be prepared in a 2- to 3-hour class period.

CHAPTER FOUR		Jalapeño Cheddar Corn Muffins	160
BAKESHOP INGREDIENTS		Bacon Cheddar Corn Muffins	160
		Hush Puppies (Deep-Fried Cornbread)	16
Simple Syrup (Heavy)	73	Orange Cranberry Bread	162
Crème Fraîche	80	Lemon Tea Bread	163
Ricotta Cheese	82	Dark Gingerbread Cake	164
		Sour Cream Coffeecake	165
CLIA DIED ENVE		Flour Tortillas Waffles	166 167
CHAPTER FIVE		Pecan Waffles	167
MISE EN PLACE		Whipped Honey Orange Cardamom Butter	107
Pan Coating	131	Almond Cranberry Almond Butter	167
Tall Coating	131	Lime Coconut Honey Butter	Online
		Dutch Baby Pancakes	Online
CHAPTER SIX			
QUICK BREADS		CHAPTER SEVEN	
Country Biscuits	141		
Blueberry Muffins	143	ARTISAN AND YEAST BREADS	
Cranberry Orange Muffins	143	Soft Yeast Dinner Rolls	190
Pecan Spice Muffins	143	Light Rye Bread	191
Sour Cream Muffins	144	Traditional French Baguettes with	
Streusel Topping	145	Old Dough	192
Buttermilk Pancakes	147	Olive Bread	193
Blueberry Pancakes	147	Natural Sourdough Starter (Chef)	194
Apple-Pecan Pancakes	147	Italian Country Sourdough Loaves	194
Cream Scones	149	Simple Sourdough Starter	198
Savory Greek Scones	149	Poolish	199
Chocolate Cherry Scones	150	Pâte Fermentée (Old Dough)	199
Cinnamon Orange Scones	150	White Sandwich Bread	200
Cranberry Sour Cream Scones	151	Whole-Wheat Sandwich Bread	200
Shortcakes	152	Cloverleaf Rolls Pullman Loaves	200 201
Irish Wheaten Bread	152	Oatmeal Bread	202
Basic Berry Muffins	153 153	American Hamburger or Hot Dog Rolls	203
Morning Glory Muffins Bran Muffins with Raisins	154	Potato Herb Rolls	204
Pumpkin Muffins	154	Potato Herb Pull-Apart Loaf	204
Sweet Potato Muffins	155	Potato Cheddar Cheese Bread	20!
Lemon Poppy Seed Muffins	155	Jalapeño Cheese Bread	200
Banana Bread	156	Cheddar Bacon Bread	206
Chocolate Chip Banana Cake	156	Black Pepper Cheddar Bread	Online
Mango Oat Muffins	Online	Blue Cheese-Red Onion Bread	Online
Blackberry Muffins	Online	Carrot Bread with Herbs	207
Cocoa Pear Muffins	157	Tiger Bread	208
Apple Cranberry Sour Cream Muffins	158	Kaiser or Vienna Rolls	209
Zucchini Bread	159	Onion Ring Loaves	210
Zucchini Muffins	159	Onion Walnut Bread	21
Basic Corn Muffins	159	Artisan Baguettes	212
Southern-Style Cornbread	159	French or Italian Bread	213

Pain de Campagne (French Country Loaf)	Online	Yeast-Raised Doughnuts	248
Walnut Bread	Online	Jelly-Filled Doughnuts	248
Cuban-Style Bread	Online	Bismarcks	248
Multigrain Sourdough Bread	214	Cinnamon Swirl Raisin Bread	250
Nine-Grain Bread	215	Cinnamon Sugar	250
Artisan Wheat Bread	216	Quark Stuten (German Sweet Spice and	
German Mason's Bread	Online	Raisin Bread)	251
Starch Wash	Online	Pain de Mie (Sandwich Bread)	252
Plié Breton (Brittany French Rye)	Online	Milk Bread	253
Rye Bread	217	Cinnamon Babka Twist Loaf	254
Country Rye Bread with Currants	217	Sweet Dough Coffeecakes	255
San Francisco Sourdough Bread	218	Hot Cross Buns	256
Pain au Levain (Traditional French Sourdough B		Bun Glaze	257
Pain au Levain with Nuts	219	Jumbo Cinnamon Buns	258
Pain au Levain with Garlic and Herbs	219	Cream Cheese Glazed Cinnamon Buns	259
Pain au Levain with Three Cheeses	217	Powdered Sugar Glaze	259
Pain au Levain with Walnuts and Cranberries	219	Pecan Sticky Buns	260
English Muffins	220	Conchas	262
	220	Parisian Brioche	
Grissini (Dry Italian-Style Bread Sticks)			263
Bread Sticks	Online	Kugelhopf	264
Garlic Bread Sticks	Online	Rum Babas with Crème Chantilly	265
Herbed Bread Sticks	Online	Stollen	266
Plain Bagels	222	Panettone	267
Long-Fermented Bagels	223	Bienenstich (Bee Sting Pastry)	268
Tomato Basil Bagels	223	Apple Fritters	269
Onion Walnut Bagels	223	Banana Fritters	269
Cinnamon Raisin Bagels	223	Buñuelos (Mexican-Style Doughnuts)	270
Ciabatta	224	Beignets (French-Style Doughnuts)	271
Black Olive Ciabatta	224		
Focaccia (Roman Flatbread)	225		
Pizza Dough	226	CHAPTER NINE	
Swiss Chard and Ricotta Calzone	226		
Pita Bread	227	LAMINATED DOUGHS	
Roasted Red Pepper and Almond		Puff Pastry (Pâte Feuilletée)	280
Butter Tapenade	Online	Parisian Croissants	287
Turkish Pide Bread	228	Danish Pastry Dough	290
Pretzels	229	Cream Cheese Filling	295
Naan (Indian Flatbread)	230	Frangipane	295
Garlic Naan	230	Almond Paste Filling	296
Fougasse with Olives	231	Pistachio Almond Paste Filling	296
Plain Fougasse	231	Almond Cream	296
Decorating Dough	232		297
Tarte Flambée (Alsatian Onion Tart)	233	Ricotta Cheese Filling	297 297
rate Hambee ( neatan emen rang	200	Thickened Cherries	
		Apricot Filling	297
CHAPTED FIGUR		Coconut Cream Filling	298
CHAPTER EIGHT		Pineapple Coconut Turnover	298
ENRICHED YEAST BREADS		Quick Puff Pastry	299
	0.40	Cherry Turnovers	300
Challah	240	Individual Puff Pastry Fruit Tarts	300
Sweet Bun Dough	242	Gâteau Pithiviers	301
Quick Fermented Sweet Bun Dough	243	Fresh Peach Tart with Almond Cream	Online
Cardamom Sweet Bun Dough	243	Palmiers	302
Brioche	244	Puff Pastry Fans	302
Large Brioche a Tête	244	Cream-Filled Napoleons	303
Raisin Brioche	244	Croissants	304
Brioche for Sandwiches or Coulibiac	Online	Almond Orange Croissants	305
Savory Cheese and Herb Brioche	244	Macadamia and Ginger Jam Croissants	305

Chocolate Pistachio Croissants	305	Whole Wheat Crackers	342
Ham and Cheese Croissants	305	Graham Crackers	343
European Danish Dough	306	Rugelach	344
Cinnamon Rolls	307	Swedish Yule Logs	345
Cinnamon Roll Paste	307	Polvorones (Mexican Wedding Cookies)	345
Custard Cherry Roll	308	Chinese Almond Cookies	346
Apricot Pistachio Pinwheels	308	Spritz Cookies	347
Almond Raspberry Bear Claws	308	Citrus Spritz Cookies	347
Strawberry Cream Danish	Online	Cinnamon Spritz Cookies	347
Raspberry, Chocolate Ganache and		Chocolate Spritz Cookies	347
Cream Danish	Online	Whoopie Pies	348
Kouign Amann (Brittany Butter Cake)	309	Gingersnaps	349
		New Orleans Praline Cookies	350
		Pecan Praline	350
CHAPTER TEN		Butter Cookies	351
		Almond Horns	352
COOKIES AND BROWNIES		Brandy Snaps	353
Chocolate Chunk Cookies	313	Lacy Pecan Cookies	Online
Fudge Brownies	321	Tuile Batter (Tulipe Cookies)	354
Oatmeal Cookies	323	Russian Cigarette Cookies	354
Chocolate Chewies	323	Almond Tuiles	355
Carrot Cake "Cookies"	324	Biscotti	356
Lime and Pineapple Coconut Macaroons	325	Orange Biscotti	356
Chocolate Drizzled Coconut Macaroons	325	Anise Biscotti	356
Coconut Raspberry Macaroons	325	Chocolate Biscotti	356
Chocolate Coconut Macaroons	325	Cakey Brownie Bites	357
Snickerdoodles (Cinnamon Butter Cookies)	326	Chocolate Peanut Butter Brownies	358
Peanut Butter Sandies	327	Cream Cheese Sun-Dried Cherry Brownies	358
Checkerboard Cookies	328	Cream Cheese Topping	359
Traditional Shortbread	329	Sun-Dried Cherry Jam	359
Bergamot Shortbread	329	German Chocolate Layered Brownies	360
Pecan Shortbread	329	Applesauce Brownies	Online
Tea-Scented Cherry Cookies	330	Praline Squares	Online
Three Red Fruit Jam	330	Blondies	361
Chocolate Hazelnut Shortbread	Online		
Blueberry-Filled Ginger Cookies	331		
Chewy Ginger Cookies	331	CHAPTER ELEVEN	
Hawaiian Macadamia Cookies	332		
Cuccidati (Sicilian Fig Cookies)	333	PIES AND TARTS	
Oat Chocolate Chip Bar Cookies	334	Basic Pie Dough	366
Lemon or Lime Bars	334	Sweet Tart Dough (Pâte Sucrée)	368
Pecan Squares	335	Basic Crumb Crust	369
Granola Bars	336	Basic Cream Pie	374
Alfajores (Dulce de Leche Cookies)	337	Banana Cream Pie	374
Mirror Cookies	338	Coconut Cream Pie I	374
Raspberry Streusel Squares	338	Coconut Cream Pie II	374
Luxembergers	338	Meringue-Coated Cream Pie	374
Almond Macaronnade	338	Apple-Cranberry Pie	375
Sugar Cookies	339	Apple-Rhubarb Pie	375
Decorative Cookie Icing	339	Cherry Pie	376
Linzer Cookies	340	Blueberry Pie with Lattice Crust	377
Gingerbread Cookies	340	Pumpkin Pie	378
Dutch Almond Butter Bars	Online	Fresh Fruit Tart	380
Speculaas (Belgian Spice Cookies)	341	Tart Glaze	Online
Speculaas Spices	341	Chocolate Tart with Fresh Berries	Online
Madagascars Madagascars	Online	Flourless Chocolate Spongecake	Online
Dijon Mustard Black Pepper Crackers	342	Raspberry Ganache	Online
Parmesan Sun-Dried Tomato Crackers	Online	Shortbread Tart Dough (Pâte Sablée)	382
rannosan san Brica Torriato Clackers		onortoreda rart bough (rate babiee)	302

Coconut Shortbread Tart Dough		Coconut Meringue	411
(Coconut Pâte Sablée à la Noix de Coco)	382	Almond Meringue	411
Sweet Almond Tart Dough (Pâte Sucrée		Meringue Sticks	411
Aux Amandes)	383	Swiss Meringue	412
Coconut Almond Tart Dough	383	Italian Meringue	413
Chocolate Tart Dough (Pâte Sucrée Au Chocolat)	384	Baklava Pastries	415
Pâte Brisée	384	Crêpes	416
Lemon Meringue Pie	385	Savory Crêpes	416
Chocolate Cream Pie	386	Gâteau St. Honoré	Online
Meringue-Coated Chocolate Cream Pie	386	City Chocolate	Online
Peanut Butter Pie	387	Chocolate Éclairs	418
Individual Fresh Strawberry Pies	387	Raspberry Cream and Fruit-Filled Éclairs	418
Fresh Strawberry Pie with Granola Crunch		Profiteroles with Chocolate Sauce	418
Topping	Online	Paris-Brest	419
Granola Crunch Topping	Online	Paris-Brest Cream	419
Strawberry Rhubarb Pie	388	Individual Saint Honoré Pastries	420
Blackberry Crumble	388	Popovers	421
Summer Berry Cobbler	389	Onion Popovers	Online
Baked Streusel for Crumble	389	Streusel-Topped Cream Puff Shells	421
Peach Pie with Decorative Crust	390	Churros (Fluted Mexican Doughnut Sticks)	422
Pear Hazelnut Crisp	390	Baked Meringue	Online
Freeform Apple Tarts	391	Flavored Meringue	Online
Apple Crumb Pie	392	Merveilleux Pastries	422
Pecan Pie	392	Rochers (Meringue Cookies)	423
Sweet Potato Pie	393	Chocolate-Dipped Rochers	423
Chess Pie	Online	Chocolate Nib Rochers	423
Buttermilk Pie	394	Mocha Rochers	423
Lemon Curd Tart	394	Dacquoise	424
Purple Fig Tart with Minted Cheese Mousse	Online	Nougatine Dacquoise	424
Minted Cheese Mousse	Online	Dried Apricot and Pistachio Dacquoise	424
Key Lime Pie	396	Pistachio Dacquoise	424
Individual Lime Mango Tarts	396	Chocolate or Macadamia Nut Dacquoise	424
Individual Strawberry Cream Tarts	397	Gluten-Free Dacquoise	424
Individual Black and Blueberry Tarts	397	Schaum Torte (Austrian Baked Meringue Pastries)	425
Flemish Pear Tarts	398	Lemon Dacquoise Cake	425
Pear Ginger Tart	398	Succès (Nut Meringue Cake)	426
Cocoa Streusel	398	Gluten-Free Succès	426
Zuppa Inglese Tart	399	Chocolate Délice	Online
Individual Orange Milk Chocolate Ruby	377	Apple Strudel	427
Red Grapefruit Tarts	400	Galactoboureko (Greek Custard Pie)	Online
French Apple Tart	400	Strawberry Basil Phyllo Napoleon	428
Linzer Tart	401	Phyllo Crisps	428
Chocolate Tart with Fresh Berries	402	Crêpes Suzette	429
Flourless Chocolate Sponge Cake	402	Cheese Blintzes	Online
French Onion Tar	403	Cheese billitzes	Offilitie
Rustic Vegetable Galettes	403		
Quiche Lorraine	Online	CLIA DTED THUDTEEN	
Quiche Lorraine	Offilitie	CHAPTER THIRTEEN	
CHAPTER TWELVE		CAKES AND ICINGS	
PASTRY AND DESSERT COMPONENTS		Poundcake Character Brandonka	436
	400	Chocolate Poundcake	436
Éclair Paste (Pâte à Choux)	408	French-Style Fruitcake	436
Common (French) Meringue	410	Two-Stage Yellow Butter Cake	437
Chocolate Meringue	411	Classic Genoise	440
Coffee Meringue	411	Chocolate Genoise	440
Lemon or Orange Meringue	411	Genoise Rounds	440


Classic Spongecake	442	Traditional French Buttercream	483
Chocolate Spongecake	442	Mocha French Buttercream	483
Angel Food Cake	444	Citrus French Buttercream	483
Chocolate Angel Food Cake	444	Fondant Glaze	483
Lemon Angel Food Cake	444	Orange Fondant Glaze	483
Orange Chiffon Cake	445	Raspberry Fondant Glaze	483
Lemon Chiffon Cake	445	White Chocolate Buttercream	484
Gluten-Free Orange Chiffon Cake	445	Caramel Nut Filling or Icing	484
Simple Buttercream	451	Sticky Toffee Pudding	485
Light Chocolate Buttercream	451		
Lemon or Orange Buttercream	451		
Italian Buttercream	452	CHAPTER FOURTEEN	
Chocolate Italian Buttercream	452		
Lemon Italian Buttercream	452	CUSTARDS, CREAMS AND SAUCES	
Coffee Italian Buttercream	452	Vanilla Custard Sauce (Crème Anglaise)	490
French Mousseline Buttercream	453	Chocolate Custard Sauce	490
Chocolate Mousseline Buttercream	453	Coffee Custard Sauce	490
Cocoa Fudge Icing	454		490
Rolled Fondant	455	Earl Grey Crème Anglaise	490
Basic Sugar Glaze	456	Frangelico Custard Sauce	490
Flavored Sugar Glaze	456	Ginger Custard Sauce Pistachio Custard Sauce	490
Chocolate Glaze	456		490 490
Royal Icing	457	Saffron Custard Sauce	490 492
Silky Ganache Deluxe	458	Pastry Cream (Crème Pâtissière)	
Yellow Cake	469	Chocolate Pastry Cream	492
Carrot Cake	470	Coffee Pastry Cream	492
Marble Cake	471	Coconut Pastry Cream	492
Chocolate Almond Flour Cake	471	Mousseline Pastry Cream	492
White Chocolate Chunk Flourless	4/2	White Chocolate Mousseline Pastry Cream	492
Chocolate Cake	472	Chocolate Buttercream Filling	492
Pistachio or Hazelnut Flourless Chocolate Cake	472	Lemon or Lime Curd	493
Chocolate Soufflé Cake with Peanut Butter	4/2	Orange Bergamot Curd	493
	Online	Passion Fruit Curd	493
Honey Center	Online	Champagne Sabayon	494
Chocolate Ganache Soufflé Cake German Chocolate Cake	473	Toffee Caramel Flan	495
	473	Baked Crème Brûlée	497
Coconut Pecan Icing		Chocolate Crème Brûlée	497
Devil's Food Cake	474 475	New York Cheesecake	498
Italian Cream Cake	475	Orange-Scented Chocolate Soufflés	500
Bûche de Noël (Yule Log)	476	Crème Chantilly (Chantilly Cream)	502
Mocha Rum Yule Log	476	Chocolate Chantilly	502
Passion Fruit Yule Log	476	Stabilized Whipped Cream	502
Meringue Mushrooms	477	Bavarian Cream	503
Vanilla Raspberry Wedding Cake	0 1:	Charlotte	504
with White Chocolate	Online	Lime Chiffon Pie	505
Buttercream	Online	Lemon Chiffon	505
Almond Genoise	477	Orange Chiffon	505
Pistachio Almond Genoise	477	Classic Chocolate Mousse	506
Vanilla Spongecake	478	Contemporary Chocolate Mousse	508
Swiss Jelly Roll	478	Flavored Chocolate Mousse	509
Pistachio Spongecake	478	Apricot Mousse	510
Ladyfingers	479	Fruit Coulis	512
Ladyfinger Bands	479	Caramel Sauce	512
Tres Leches Cake	480	Dark Chocolate Syrup	513
Coconut Lemon Cake	481	Muscat Mousseline	Online
Chocolate Flourless Cake	482	Chocolate and Mango Cremeux	514
Cream Cheese Icing	482	Diplomat Cream Filling	514

Crème Chiboust	515	Chocolate Caramel Sauce	538
Passion Fruit Chiboust Tarts	516	Chocolate Fudge Sauce	538
Passion Fruit Crème Chiboust	516	Mint Chocolate Fudge Sauce	538
Raspberry Cream Filling	517	Espresso Sauce	Online
Apricot Flan	Online	Lemon Butter Sauce	539
Garlic Flan	517	Coconut Sauce	539
Broccoli or Cauliflower Timbales	517	Candied Citrus Peel Sauce	539
Cherry Clafouti	518		
Crème Brûlée for Tarts	518		
Pain Perdu (French Toast))	519	CHAPTER FIFTEEN	
Crème Brûlée	520		
Passion Fruit Crème Brûlée	520	ICE CREAM AND FROZEN DESSERTS	
Coffee Crème Brûlée	520	Ice Cream Base	545
Ginger Crème Brûlée	520	Chocolate Ice Cream	545
Chocolate Pots de Crème	520	Cappuccino Ice Cream	545
Turtle Cheesecake	521	Brandied Cherry Ice Cream	545
Pistachio Citrus Cheesecake	Online	Mango Sorbet	547
Individual Vanilla Cheesecakes	522	Coconut Sorbet	547
Cappuccino Cheesecakes	522	Coffee Granita	548
Bread Pudding with Bourbon Sauce	523	Lemon, Lime or Grapefruit Granita	548
Banana Bread Pudding	523	Coffee Rum Parfait	550
Chocolate Bread Pudding	523	Pistachio Apricot Bombe	552
Bourbon Sauce	523	Breton Shortbread with Apple Confit,	
Rice Cream with Cherry Gelée	524	Bavarian Cream and Caramel Sauce	Online
Cinnamon Raisin Rice Cream with Strawberry		Breton Shortbread	Online
Gelée	524	Apple Confit	Online
Rice Pudding	524	Green Apple Sorbet	Online
Hot Grand Marnier Soufflé	525	Caramel Green Apple Sauce with Cranberries	Online
Coffee Soufflée	525	Sour Cream Sorbet	Online
One-Step Lemon Curd	526	French Ice Cream Base	554
White Chocolate Frangelico Bavarian	526	Anise Ice Cream	554
Chocolate Chiffon Pie	527	Banana-Nut Ice Cream	554
Milk Chocolate Earl Grey Mousse	527	Chestnut Ice Cream	554
Orange Milk Chocolate Mousse	528	Coconut Ice Cream	554
Raspberry Mousseline	528	Coffee Ice Cream	554
White Chocolate Mousse	529	Earl Grey Ice Cream	Online
White Chocolate Mousse Bars	529	Ginger Ice Cream	554
Panna Cotta (Italian Cooked Cream Custard)	529	Hazelnut Ice Cream	554
Buttermilk Panna Cotta	529	Indian Cardamom and Pistachio Ice Cream	554
Raspberry Mousse	530	Mint Ice Cream	554
Lemon-Lime Mousse	530	Pistachio Ice Cream	554
Caramel Mousse	Online	Roasted Peach Ice Cream	555
Mascarpone Cream Mousse	531	Vanilla Ice Cream	555
Honey Mousse with Figs and Honey Mousse	532	Chocolate Gelato	555
Honey Mousse	532	Strawberry Ice Cream	556
Hazelnut Cream Filling	533	Sun-Dried Fruit Compote with Honey Ice Cream	Online
Raspberry or Strawberry Sauce	533	Honey Ice Cream	Online
Minted Peach Coulis	533	Caramel Ice Cream	Online
Pineapple Sauce	534	Caramel Chunks	Online
Rhubarb Sauce	534	Apricot, Peach, Pear or Pineapple Sorbet	556
Warm Wine Sauce	535	Lemon or Lime Sorbet	556
Cold Wine Sauce	535	Basil Lemon Sorbet	556
Butterscotch Sauce	535	Banana or Kiwi Sorbet	556
Clear Caramel Sauce	536	Raspberry, Cherry, Blackberry or Three Red	
Fruited Caramel Sauce	536	Fruit Sorbet	556
Chunky Blueberry Sauce	537	Green Apple or Wild Strawberry Sorbet	557
Kumquat Sauce	537	Blueberry, Red Currant or Black Currant Sorbet	557

Passion Fruit Sorbet	557	Gluten-Free Flaxseed Bread	592
Mandarin or Orange Sorbet	557	Gluten-Free Fudge Brownies	593
Verbena Sorbet	Online	Gluten-Free Apple Pie	594
Champagne Sorbet	557	Gluten-Free Pie Dough	594
Champagne-Rose Sorbet	557	Gluten-Free Peanut Butter Cookies	595
Lemon Sorbet	558	Gluten-Free Italian Cream Cake	596
Grapefruit Sorbet	558	Reduced-Fat Cream Cheese Icing	597
Raspberry Sorbet	558	No-Sugar-Added Reduced-Fat Cream	
Sorbet Sandwiches	559	Cheese Icing	597
Coffee Sherbet	559	Soynut Tofu Ice Cream	Online
Champagne Spoom	560	Lemon-Ginger-Soy Ice Cream	Online
Pineapple Granita	560	Lactose-Free Crème Brûlée	597
Frozen Orange Soufflé	561	Lactose-Free Soy Chocolate Silk Pie	598
Bananas Foster	562	Lactose-Free Pie Dough	598
Baked Alaska	562	Lactose-Free Pecan Ice Cream	Online
Individual Baked Alaska	563	Caramelized Pecans	Online
Chocolate Semifreddo	563	Vegan Maple Cashew Ice Cream	599
Chocolate Hazelnut Marquise with Frangelico		Maple Cashew Ice Cream with	
Sauce	Online	Salted Pecans	599
CHAPTER SIXTEEN			
HEALTHFUL AND SPECIAL-NEEDS BAKING		CHAPTER SEVENTEEN	
	E7.4	TORTES AND SPECIALTY CAKES	
Pears Poached in Red Wine	574 575	Marka Tarka	402
Fresh Raspberry Jam	575 576	Mocha Torte	603
Braised Rhubarb and Apples		Candied Almonds	604
Strawberry Chutney	Online 576	Joconde Spongecake	605
Warm Baked Peaches or Nectarines	576 577	Fruit and Nut Joconde Patterned Joconde Cake	605 606
Berry Compote	57 <i>7</i> 577	Cocoa Décor Paste	606
Sweet Red Wine Berry Compote Gratin of Fresh Berries with Crème Fraîche	577		607
	578	Raspberry or Mango Gelée	607
Sautéed Apricots Grilled Fruit Kebabs	Online	Apricot, Black Currant, Blueberry or Peach Gelée Cocoa Gelée	608
	578	Chocolate Caramel Maxine Torte	Online
Apricot Soufflé Spiced Poached Pears	579	Chocolate Caramel Mousse	Online
Poached Pears in Exotic Syrup	579		Online
	580	Caramel Filling Dark Chocolate Glaze	Online
Nonfat Mango Mousse Pie or Tart Dough Made with Olive Oil	581	Almond Biscuit	614
Passion Fruit Tart	582	Almond Biscuit with Hazelnuts	614
Nut Tart/Pie Dough	583	Pistachio Biscuit	614
Egg- and Cholesterol-Free Chocolate Raspberry	303	Sacher Torte	615
Torte	584	Chocolate Lava Cakes	616
Raspberry Ganache	585	Strawberry Gelée	617
Reduced-Fat Chocolate Mousse Torte	Online	Cherry Gelée	617
Reduced-Fat Chocolate Modsse Forte	Online	Mango Mascarpone Torte	618
Reduced-Fat Chocolate Mousse	Online	Caraibe Torte	619
Reduced-Fat Carrot Cake Squares	586	Chocolate Meringue Sticks	619
Reduced-Fat Three Berry Torte	586	Rio Torte	620
Reduced-Fat Vanilla Cream	587	Coconut Macadamia Cake	620
Red Fruit Gelée	587	Fraisier Torte	621
Reduced-Fat Lemon Poundcake	588	Eros Torte	622
Reduced-Fat Strawberry and Mango Trifle	589	Caramel Mousse	622
Reduced Fat Trifle Cream	589	Rubies Torte	623
No-Sugar-Added Hazelnut Shortbread	590	Palomo Torte	624
Sugar-Free Mango Ginger Jam	590	Bergamot Torte	625
No-Sugar-Added Reduced-Fat Apple-Almond	370	Nobilis Torte	626
Poundcake	591	Hazelnut Cherry Meringue Cake	626
	U / 1	a_oat o, mornigae oake	520

Empress Torte Tiramisu Torte Diva Torte Rolled Fondant Calla Lily Cake	627 628 Online 629	Chocolate Soufflé Cake with Peanut Butter Honey Center and Burnt Blood-Orange Sauce Grand Marnier Flambé Bananas	Online Online
Fondant or Pastillage Calla Lilies	629	Banana Twists	Online
White Chocolate Engagement Cake	630	White Chocolate Mousse on Rhubarb with	Offilifie
Green Fondant or Marzipan Bombe	631	Strawberry Ice Cream	675
Marzipan Flowers	631	Warm Rhubarb in Orange Syrup	675
Warzipuit i lowers	001	Orange Milk Chocolate Mousse with Kumquat Sauce	676
CHAPTER EIGHTEEN		Lime Banana Verrine	676
		Lemon-Lime Mousse with Black Currant Sorbet	677
PETITS FOURS AND CONFECTIONS		Lemon Lace Cookies	677
Lemon Tartlets	636	Domed Cheesecake with Pineapple Skewer	
Petit Four Glacé	638	and Mango Sorbet	678
Raspberry Petit Four	638	Cheesecake Domes	678
Gerbet Macarons	640	Deconstructed Black Forest Cake	679
Chocolate Raspberry Mousse Bites	643	Hot Coffee Soufflé with Chocolate Ice Cream	
Apricot Passion Fruit Ganache Tartlets	643	Served in Tulipe Cookie Baskets	Online
San Diegos	644	Brandied Cherry Ice Cream on Nougatine Moons	680
Valencias	644	Nougatine Moons	680
L'Opéra	645	Cheesecake Bars with Fresh Red Fruits	681
Langues de Chat (Cat's Tongue Cookies) Lemon Sandwich Cookies	646 646	Vanilla Cheesecake with Sesame Seed  Nougatine, Coconut Sauce and Sorbet	681
Madeleines	647	Flambéed Pineapple in Crêpes with Blackberry	
Cherry-Almond Florentines	648	Sorbet	682
Chocolate Pecan Cakes	649	Palmiers with Baked Nectarines, Peach Sorbet and	
White Chocolate Mousse Bites	650	Champagne Sabayon	683
Financiers	650	S'Mores On a Plate	683
Irish Cream Crème Brûlée	Online	Warm Peaches with Champagne-Rose Sorbet	684
Caramel Candies	651	Lace Cookies	684
Peanut Brittle	652	Black Currant Sorbet Served on Ice with Gerbet	
Hazelnut Brittle	652	Macarons and Crème Brûlée	685
Tua-Tad (Thai-Style Peanut-Sesame Brittle)	652		
Caramel-Dipped Fruits	653		
Pecan Pralines	653	CHARTER TWENTY	
Hazelnut Focus	Online	CHAPTER TWENTY	
Hazelnut Crunch	Online	CHOCOLATE AND SUGAR WORK	
Raspberry Pâte de Fruit	654	Dark Chocolate Truffles	705
Marshmallws	655	Dark Modeling Chocolate	710
Flavored Marshmallows	655	White Modeling Chocolate	710
		White Modeling Chocolate Made	710
		with Corn Syrup	710
CHAPTER NINETEEN		Chocolate Flower and Pillar Showpiece	712
CHAFTER NINETEEN		Marzipan	712
RESTAURANT AND PLATED DESSERTS		Marzipan Pear	714
Candied Citrus Peel	671	Happy Pig	717
Chocolate Coconut Dirt	671	Hunter the Dog	718
Toasted Coconut Curls	672	Pastillage	719
Dulce de Leche Mousse	Online	Gum Arabic Solution	720
Profiteroles the Modern Way	673	working with Pastillage	720
Warm Candied Orange Brownie with Orange	0/ 3	Matisse-Inspired Showpiece	720
Marshmallow and Mandarin Sorbet	674	Showpiece Tube Supports	721
Vanilla Cream Bavarian with Red Fruit Lime Gel	Online	Showpiece Base	721
Red Fruit Sorbet	Online	Showpiece Philodendron Leaves	722
Lemon Curd Meringue Tarts with Mango Coulis	674	Hibiscus-Style Flowers	722

Showpiece Assembly	722	Passion (White Chocolate and Passion Fruit	
Basic Nougatine	724	Ganache Chocolates)	741
Hazelnut or Walnut Nougatine	724	Seville (Milk Chocolate, Hazelnut and Orange	
Cocoa Nougatine	724	Ganache Chocolates)	742
Sesame Seed Nougatine	724	Chocolate, Fruit and Nut Bars	742
Coffee Nougatine	724	Baho (Ginger, Lime and Caramel Cream-Filled	
Nougatine Cups	725	Chocolates)	743
Caramel	726	Orange Milk Chocolate Ganache	743
Decorating Caramel	727	Gianduja	744
Isomalt Lace	730	Samba (Anise Ganache and Nougatine	
Basic Pulled and Blown Sugar	732	Chocolates)	Online
Poured Sugar	732	Vioni (Milk Chocolate and Vanilla Squares)	745
Modern Flower Sugar Showpiece	733	Irish Cream (Chocolate Ganache, Coffee	
Mendiant (Bittersweet Chocolate, Nut		and Whiskey Squares)	746
and Dried Fruit Disks)	738	Rochers (Caramel, Almond and Orange	
Noble (Raspberry Ganache Chocolates)	738	Chocolates)	746
Havana (Milk Chocolate and Rum Ganache		Palets d'Or (Bittersweet and Vanilla	
Chocolates)	Online	Chocolates)	747
Faun (Hazelnut Ganache Chocolates)	739	Hazelnut Crisps	748
Ceylon (Milk Chocolate and Cinnamon Ganache		Sugar-Based Nougatine	748
Chocolates)	739	Hazelnut or Walnut Nougatine	748
Pona (Orange Cream-Filled Chocolates)	740	Coffee Nougatine	748
Caravelle (Marzipan, Raspberry and Hazelnut		Nougatine Slivers	749
Chocolates)	740		



# ON BAKING




The ranks of every profession concerned with the sale or preparation of food, including cooks, caterers, confectioners, pastry cooks, provision merchants and the like, have multiplied in ever-increasing proportions. . . . New professions have arisen; that, for example, of the pastry cook—in his domain are biscuits, macaroons, fancy cakes, meringues. . . . The art of preserving has also become a profession in itself, whereby we are enabled to enjoy, at all times of the year, things naturally peculiar to one or other season.

—JEAN-ANTHELME BRILLAT-SAVARIN,

French Writer, Politician and Philosopher (1755–1826)

# CHAPTER ONE

# PROFESSIONALISM





After studying this chapter, you will be able to:

- discuss the origins of the baking and pastry professions
- understand the evolution of the professional restaurant and bakeshop
- explain the organization of the professional kitchen brigade
- understand the attributes a student chef needs to become a professional
- recognize how to maintain a safe and sanitary work environment

**confectionery** transforming sugar into sweets; also refers to the trade of candy making

#### LIKE ANY FINE ART, GREAT COOKERY REQUIRES TASTE AND

**CREATIVITY,** an appreciation of beauty and a mastery of technique. Like the sciences, successful cookery demands knowledge and an understanding of basic principles. And like any successful leader, today's bakery and food service professionals must exercise sound judgment and be committed to achieving excellence in their endeavors.

This book describes ingredients and baking equipment, explains baking and culinary principles and confectionery techniques and provides formulas using these principles and techniques. No book, however, can provide taste, creativity, commitment and judgment. For these, you must rely on yourself.

# BAKERS, CHEFS AND RESTAURANTS

The student studying the baking and pastry arts is entering a world rich in cultural heritage. Knowledge of this heritage is an important part of a culinary education, one that serves as a source of professional pride. Bakers and pastry chefs tap this long history for inspiration for recipes, ingredients and techniques.

### **Bread Making since Ancient Times**

The first bread products humans consumed were firm porridges made from grasses and grains cooked on flat stones heated by an open fire. The earliest form of wheat used for bread making, *Triticum dioccum*, thrived in the fertile basin of the Nile River valley. The use of a stone oven for bread making dates to the Neolithic period (4000 B.C.E.). Remarkably, the ovens discovered in archaeological ruins from that time closely resemble the domed beehive-shaped ovens still used today. It is believed that the Egyptians discovered the effect of wild yeast organisms in leavening bread and perfected bread making to achieve consistent results. (This discovery also led to the development of beer.) What historians interpret as organized bakeries are depicted in hieroglyphics, sculptures and tomb paintings discovered throughout Egypt, where as many as 70 kinds of bread were consumed in the first millennia B.C.E.

Most historians believe that the development of organized societies began with the evolution of agriculture. Once plants and grains could be consistently produced and animals raised systematically, humans were no longer forced to hunt and forage for food. The time saved allowed them to concentrate on perfecting other skills and crafts such as the way food was prepared. Bread making and confectionery were the first labor activities organized into specialized trades. Pharaohs employed skilled bakers to provide bread for their private consumption. Among the trades recognized by the highly organized Greek society of the fourth and third centuries B.C.E. were the wafer makers (oblaten) and the pastry cooks. The religion of ancient Greece focused on the worship of multiple deities and included the offering of gifts to these gods, especially around critical times, to ensure plentiful harvests, adequate rain and prosperity. As is customary today, certain breads and sweets were eaten to commemorate special occasions. Historians credit the ancient Greeks with spreading the profession of the skilled baker throughout the Mediterranean basin. According to the Greek historian Herodotus, writing in the fourth century B.C.E., bakers accompanied roving Greek armies on their raids. When Roman armies conquered them, Greek soldiers and bakers remained in what is now Italy. Roman occupation then helped spread the techniques for cultivating grains, milling and baking bread products throughout the western world. Bread rapidly became the staple food essential for human survival, a position it held in most western societies until the 20th century.

Bread baking and pastry making found a fertile home on the European continent. In the northern regions including Austria, Germany, the Netherlands, Scandinavia and Great



Ancient Egyptian wall painting depicting the preparation of batter for bread.

Britain, where a cool, damp climate was inhospitable to wheat growing, rye grain products took hold. In the 17th century, the Dutch and British debuted the use of pans in which to bake bread, paving the way for the development of the sandwich.

Until the process for milling flour was perfected in the 1830s, white flour was expensive and most bread was made from assorted and relatively coarse ground grains. These grains, such as emmer and spelt, baked into rough-textured solid loaves quite unlike their light and crusty descendants eaten today. The milling process was labor intensive, involving grinding the grain between millstones and then sifting the flour manually through cloth to remove the coarse bran. The finest and whitest flour, the smallest quantity produced after many stages of sifting, made the softest products and was available only to the wealthy.

In the mid-19th century, advances were made in the production of a stable form of yeast to leaven bread. Once perfected by a Viennese distiller, this yeast paste popularized the production of a wider variety of breads. Simultaneously, improved mechanical kneading machinery appeared, making the task of large-scale bread mixing possible.

# Refined Sugar and the Art of Confectionery

Humans share a strong appetite for sweet foods; it is the only universally innate taste preference. If, for millennia, the consumption of bread ensured sustenance and survival, eating sweet foods ensured satisfaction and pleasure. For much of prehistory, historians assume that fruits were humans' primary source of sweet foods. Sweet pastes made from dates and figs and syrups made from the juices of fruits such as grapes and berries were also used to sweeten foods. Tree sap from maple and birch trees sweetened foods as did syrups from cooked grains such as sorghum. Honey was the first concentrated sweetener to be widely used. In ancient Egypt, Greece and Rome, honey was used to season both savory and sweet dishes and as a preservative. Egyptian hieroglyphs from the 15th century B.C.E. depicting clay beehives document the cultivation of bees for their honey.

Though many candies and sweet confections can be made from honey, not until refined sugar became readily available did the pastry and confectionery trades evolve. Without refined sugar, many of the candies and sweets widely consumed today would not be possible. **Sugarcane** produces a liquid syrup that hardens and crystallizes when boiled. Sugar's ability to be both a liquid and solid, discussed at length in the chapters in this book, makes it indispensable for candy and pastry making.

**sugarcane** (Saccharum officinarum) a tropical grass native to Southeast Asia; the primary source of sugar

# MARIE-ANTOINE (ANTONIN) CARÊME (1783-1833)

Carême, known as the "cook of kings and the king of cooks," was an acknowledged master of French grande cuisine. Abandoned on the streets of Paris as a child, he worked his way from cook's helper in a working-class restaurant to become one of the most prestigious chefs of his (or, arguably, any other) time. During his career, he was chef to the famous French diplomat and gourmand Prince de Talleyrand, the prince regent of England, Tsar Alexander I of Russia and Baron de Rothschild, among others.

His stated goal was to achieve "lightness," "grace" and "order" in the preparation and presentation of food. As a pâtissier, he designed and prepared elaborate and elegant pastry and confectionery creations, many of which were based on architectural designs. He is credited with the invention of croquembouche, millefeuille and pulled



sugar work. As a saucier, he standardized the use of roux as a thickening agent and devised a system for classifying sauces. As a culinary professional, he designed kitchen tools, equipment and uniforms.

As an author, he wrote and illustrated important texts on the culinary arts, including Le Pâtissier royal Parisian (1825), containing fanciful designs for les pieces montées, the great decorative centerpieces that were the crowning glory of grand dinners; and his five-volume masterpiece on the state of his profession, L'Art de la cuisine au XIXe siècle (1833). Carême's writings almost single-handedly refined and summarized 500 years of culinary evolution. But his treatises were not mere cookbooks. Rather, he analyzed cooking, old and new, emphasizing procedure and order and covering every aspect of the art known as grande cuisine.

The process of extracting sugar from a large tropical grass now known as sugarcane began in India around 500 B.C.E. Arabs perfected the cultivation and refining of sugar around 600 C.E. Arab conquests of the Mediterranean region, international trade and the travels of the crusaders spread the use of refined sugar throughout Europe during the 13th through 15th centuries. (The island of Crete takes its name from the Arabic *quandi*, meaning "crystalized sugar"; it was the site of possibly the world's first sugar refinery, built by the Arabs around 1000 c.E.) Sugar remained an expensive luxury until the ability to extract and refine sugarcane became more common. (See Chapter 4, Bakeshop Ingredients.) Venice was one of the first European cities to set up its own sugar refineries in the 15th century, making refined cane sugar available throughout the region. Many confections from that time, such as sugared fruits, sugared almonds and marzipan, are still prepared in the same manner today.

During his travels to the New World, Columbus carried sugarcane from the Canary Islands to Santo Domingo, where it flourished in the tropical climate of the island that now comprises the Dominican Republic and Haiti. As sugarcane became more dispersed geographically, the cost of production dropped, causing sugar to lose status as a luxury item while increasing its importance as a basic nutrient. During the 16th through 19th centuries sugar confectionery began to take hold in Europe.

Another source of refined sugar is the **sugar beet** (*Beta vulgaris*), the second most important source of sugar in the world. In the 18th century, German chemists discovered how to extract sugar from the root of beets and built a refinery to do this commercially in 1800. When cane sugar supplies were cut off during the Napoleonic Wars, Napoleon ordered the cultivation of sugar beets on a large scale, creating a viable sugar beet industry. Today, much of the sugar consumed in northern countries comes from sugar beets, and about half of the sugar produced in the United States comes from sugar beets.

sugar beet (Beta vulgaris) a plant with a

high concentration of sucrose in its root;

a major source of refined sugar

The word restaurant is derived from the French word restaurer ("to restore"). Since the 16th century, the word restorative has been used to describe rich and highly flavored soups or stews capable of restoring lost strength. Restoratives, like all other cooked foods offered and purchased outside the home, were made by authorized guild members.

## RESTORATIVES


## The Birth of the Bakery and Restaurant

The culinary crafts evolved during the Middle Ages under the European guild system. The **guild system** was a method of organizing the production and sale of goods produced outside the home. Guilds ensured quality manufacturing methods and consistent pricing. Each guild had a monopoly on preparing certain items. For example, during the reign of Henri IV of

#### **AUGUSTE ESCOFFIER (1846–1935)**

Escoffier's brilliant culinary career began at age 13 in his uncle's restaurant and continued until his death at age 89. Called the "emperor of the world's kitchens," he is perhaps best known for defining French cuisine and dining during La Belle Époque (the "Gay Nineties"). Unlike Carême, Escoffier never worked in an aristocratic household. Rather, he exhibited his culinary skills in the dining rooms of the finest hotels in Europe, including the Place Vendôme in Paris and the Savoy and Carlton Hotels in London.

Escoffier did much to enhance the *grande cuisine* that arguably reached its perfection under Carême. Crediting Carême with providing the foundation for great—that is, French—cooking, Escoffier simplified the profusion of flavors, dishes and garnishes typifying Carême's work. He also streamlined some of Carême's overly elaborate and fussy procedures and classifications. For example, he reduced Carême's elaborate system of classifying sauces into the five families of



sauces still recognized today. Some consider his refinement of *grande cuisine* to have been so radical as to credit him with the development of a new cuisine referred to as *cuisine classique* (classic or classical cuisine).

His many writings include Le Livre des menus (1912), in which, discussing the principles of a well-planned meal, he analogizes a great dinner to a symphony with contrasting movements that should be appropriate to the occasion, the guests and the season. But his most important contribution is a culinary treatise intended for the professional chef entitled Le Guide culinaire (1903). Still in use today, it is an astounding collection of more than 5000 classic cuisine recipes and garnishes. In it, Escoffier emphasizes the mastery of techniques, the thorough understanding of cooking principles and the appreciation of ingredients-attributes he considered the building blocks professional chefs should use to create great dishes. Escoffier's most famous recipe was Peach Melba, created for Australian opera star Nellie Melba (1861-1931) when she was staying at the Savoy in 1893. Dame Nellie also liked her toast made in the way that today bears her name: Melba toast.

France (1553–1610), there were separate culinary guilds for *rôtisseurs* (who cooked *la grosse viande*, the main cuts of meat), *pâtissiers* (who cooked poultry, pies and tarts), *tamisiers* (who baked breads) and *traiteurs* (who made ragoûts). By the end of the 17th century, according to culinary historian Barbara Wheaton, Paris bakeshops sold a remarkable variety: "rye bread and milk rolls, fine bread and coarse bread, soup breads, a variety of little rolls . . . leavened with brewer's yeast (*pain de levure*), others with a sourdough starter (*pain de levain*)."

The French claim that the first modern **restaurant** opened one day in 1765 when a Parisian tavern keeper, a Monsieur Boulanger, hung a sign advertising the sale of his special restorative, a dish of sheep feet in white sauce. Boulanger's establishment differed from the inns and taverns that had existed throughout Europe for centuries. These inns and taverns served foods prepared (usually off premises) by the appropriate guild. The food—of which there was little choice—was offered by the innkeeper as incidental to the establishment's primary function: providing sleeping accommodations or drink. Customers were served family style and ate at communal tables. Boulanger's contribution to the food service industry was to serve a variety of foods prepared on premises to customers whose primary interest was dining.

The French Revolution (1789–1799) had a significant effect on the budding restaurant industry. Along with the aristocracy, guilds and their monopolies were generally abolished. The revolution also allowed the public access to the skills and creativity of the well-trained, sophisticated chefs and **pâtissiers** who had worked in the aristocracy's private kitchens. Although many of the aristocracy's chefs either left the country or lost their jobs (and some their heads), a few opened restaurants catering to the growing urbanized middle class.

As the 19th century progressed, more restaurants opened, serving a greater selection of items and catering to a wider clientele. By midcentury, several large, grand restaurants in Paris were serving elaborate meals, decidedly reminiscent of the **grande cuisine** (also known as *haute cuisine*) of the aristocracy. *Grande cuisine*, which arguably reached its peak of perfection in the hands of Antonin Carême, was characterized by meals consisting of dozens of courses of elaborately and intricately prepared, presented, garnished and sauced

**pâtissier** French for *pastry chef*; the person responsible for all baked items, including breads, pastries and desserts

grande cuisine the rich, intricate and elaborate cuisine of the 18th- and 19th-century French aristocracy and upper classes. It is based on the rational identification, development and adoption of strict culinary principles. By emphasizing the how and why of cooking, grande cuisine was the first to distinguish itself from regional cuisines, which tend to emphasize the tradition of cooking

# GASTON LENÔTRE (1920–2009)

Gaston Lenôtre started in the baking trade in the heart of Normandy in the 1930s. By age 15, he had passed his professional exams and set off to work in his hometown. In 1947, he bought the boulangerie/pâtisserie of his boss in Pont Audemer. His bakery became a destination for sophisticated Parisians on their way to their country estates. In 1957 he was enticed to open a shop in Paris at 44 rue d'Auteuil in the 16th arrondissement, one of the city's most stylish sections. It was the first of more than a baker's dozen of locations, plus a vast catering business, which literally catered to "le tout Paris."

Lenôtre chose the village of Plaisir outside Paris for his third location—a vast production kitchen that became the heart of his expanding empire. He saw that to realize his expansion plans, he needed to train workers in his methods, and he began an in-house school, L'École Lenôtre. But here is where Gaston Lenôtre demonstrated his talent as both baker and businessman: There was a crisis in the trade at the time due to a lack of qualified bakers, so Lenôtre opened the school, a few years



later, to the entire professional community. For a fee, even his competitors could come and learn from his *Meilleurs Ouvriers de France*—chefs recognized by the French government as the best artisans in the trade.

As befitting a native of Normandy, the heart of France's dairy industry, Lenôtre's innovations came in the area of Bavarians,

charlottes and fruit mousses. Many of his cakes and tortes became modern classics, copied by pastry chefs worldwide. La Feuille d'Automne, Le Concorde and L'Opéra were ubiquitous in Parisian bakeries in the 1980s. Lenôtre mastered the technique of freezing, using it with respect to protect the quality of his products without adulterating them. He used the latest technology to maintain the integrity of his products. Proper freezing preserves the product, extending its shelf life without having to use chemicals and preservatives common in industrial food production. Many professionals believe that Lenôtre single-handedly saved the pastry profession when it was threatened by mass production.

Lenôtre is considered by many the father of modern French pastry, and his impact is worldwide. By the early 1980s he had 18 stores in Japan as well as outposts in Germany, Switzerland and England. Today, whether you go to Rio de Janeiro, Disney World in Florida, Lebanon or Las Vegas, you will find Lenôtre's name on the marquee.

—ALEX MILES, Pastry Chef and Culinary Educator, Dijon, France

foods. Carême was known for advancing the art of the pâtissier by creating elaborate showpieces made with pastillage and pulled sugar. A great innovator, he is credited with perfecting nougat, meringue, croquembouche and millefeuille.

# The Late 19th Century—Escoffier and Cuisine Classique

Following the lead set by the French in both culinary style and the restaurant business, restaurants opened in the United States and throughout Europe during the 19th century. Charles Ranhofer (1836–1899) was the first internationally renowned chef of an American restaurant, Delmonico's in New York City. In 1893, Ranhofer published his "francoamerican" encyclopedia of cooking, *The Epicurean*, containing more than 3500 recipes including recipes for flannel cakes and brandy snaps.

One of the finest restaurants outside France was the dining room at London's Savoy Hotel, opened in 1898 under the direction of César Ritz (1850–1918) and Auguste Escoffier. Escoffier is generally credited with refining the *grande cuisine* of Carême to create *cuisine classique* or **classic cuisine**. By doing so, he brought French cuisine into the 20th century.

# The Mid-20th Century—Point and Nouvelle Cuisine

The mid-20th century witnessed a trend toward lighter, more naturally flavored and more simply prepared foods. Fernand Point was a master practitioner of this movement. But this master's goal of simplicity and refinement was carried to even greater heights by a generation of chefs Point trained: principally, Paul Bocuse, Jean and Pierre Troisgros, Alain Chapel, François Bise and Louis Outhier. They, along with Michel Guérard and


classic cuisine a late 19th- and early 20th-century refinement and simplification of French grande cuisine. Classic (or classical) cuisine relies on the thorough exploration of culinary principles and techniques and emphasizes the refined preparation and presentation of superb ingredients

# LIONEL POILÂNE (1945-2002)

What many bakers don't realize is that good wheat can make bad bread. The magic of bread baking is in the manipulation and the fermentation. What has been lost . . . is this method.

-Lionel Poilâne

Called a true visionary and an ambassador of bread, Lionel Poilâne is credited with elevating the craft of bread baking and the appreciation of traditional artisan ways of making bread in our time. At age 14, he began working in his father's small bakery on a project that would become his life's passion. His father had started making a large dark rustic loaf, like that which was common in Paris before the light baguettestyle bread captivated the city in the 1920s. Enchanted by this old-style bread, Poilâne dedicated himself to reviving traditional regional breads. Renowned for his attention to detail and appreciation of the craft of



the baker, in the early 1980s he set out to document regional bread recipes. Captured in his book, *Guide de l'Amateur de Pain*, these breads were fading memories before

he rediscovered them. His book is used as a reference text in schools throughout France to this day.

Thousands of loaves of pain Poilâne, the name for his singular crusty round loaf, are made each day in a production bakery outside Paris. This bread is sold in restaurants and shops throughout Paris and flown to the United States and more than a dozen other countries daily. Though the production is large, it is not industrialized. He believed in what he called "retro-innovation," combining the best of the old techniques with modern advances. Two bakers work at each of 24 wood-fired stone ovens, forming the loaves by hand. The original shop at 8 rue du Cherche-Midi is situated on the site of an 18th-century monastery and houses ovens dating from that time. The shop, which still sells fresh pain Poilâne and a limited selection of other baked goods, is a Mecca for serious bread lovers from around the world.

Roger Vergé, were the pioneers of **nouvelle cuisine** in the early 1970s. In the world of the pâtissier, Gaston Lenôtre made inroads by taking the classic pastries of *grande cuisine* and adapting them to a brighter, fresher style of pastry making.

Their culinary philosophy was principled on the rejection of overly rich, needlessly complicated dishes. These chefs emphasized healthful eating, using high-quality fresh ingredients and simple cooking methods. The accompaniments and garnishes must be light and contribute to an overall harmony; the completed plates must be elegantly designed and decorated. Following these guidelines, pastry chefs began to plate desserts in the kitchen, mimicking the creative and fanciful style of the chefs' savory food presentations. These early plated desserts often paired fresh fruit sorbets and sauces with artfully presented cakes, mousses or tarts.

# Return to Craftsmanship and the Artisan Bread Movement

During this period, a number of Parisian bread bakers, notably Lionel Poilâne, sought to return simplicity to quality bread making. The bread most often associated with France—the long, golden-brown baguette with the white fluffy interior—is a 20th-century invention. In the 1920s a new mixing technique was introduced, which produced lighter, softer bread than what had been available previously. During World War II, severe shortages forced bread rationing in France. The scarce bread that was available during the war was made from whole grains extended with inferior ingredients such as ground beans. According to French historian Jérôme Assire, this bread's offensive taste made the longing for pure white bread even more intense. Following the war, the demand for fluffy white bread was greater than ever. New dough-mixing methods and rack ovens capable of handling large numbers of loaves produced plenty of bread to meet this demand.

In the 1960s Lionel Poilâne began working at his father's bakery, where he learned to make an old-style loaf of bread like that sold by bakers in 18th-century Paris. Using a blend of whole-meal flours and long fermentation (rising) times, he learned to bake breads on the stone floor of a wood-fired oven. Following his lead, other bakers in Paris were similarly

**nouvelle cuisine** French for "new cooking"; a mid-20th-century movement away from many classic cuisine principles and toward a lighter cuisine based on natural flavors, shortened cooking times and innovative combinations